
This is a sample client PDF changes format

Common Website Changes:

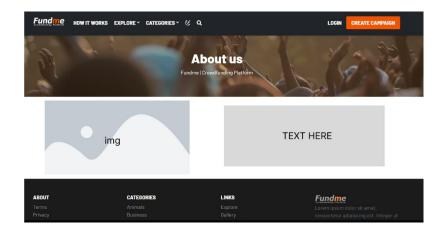
Request Addition:

• Add a new page link (e.g., Register). On navigation bar



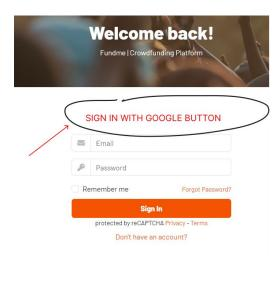
Text to add: Register | Link to add: https://domain.com/register

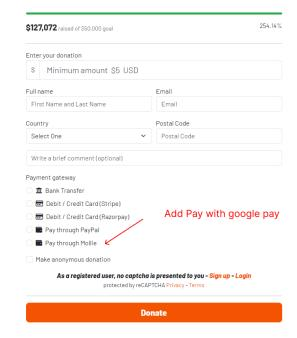
Add new content or images to an existing page.



Page: About us | Image: Provide source | Text: Provide content

• Add a new feature (e.g., Google login, payment gateway).

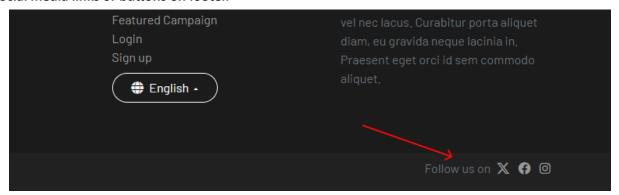




Location: Login or Signup | Google API keys

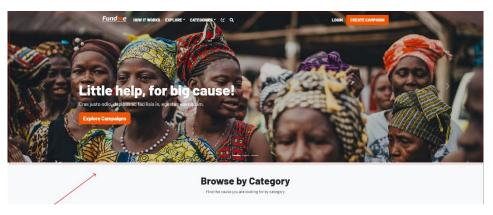
Location: Checkout page | API keys | Payment gateway

• Add social media links or buttons on footer.

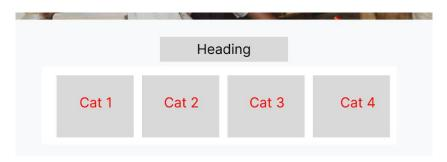


Button: X, Facebook, Insta | Social Media links

• Add a banner and categories section.



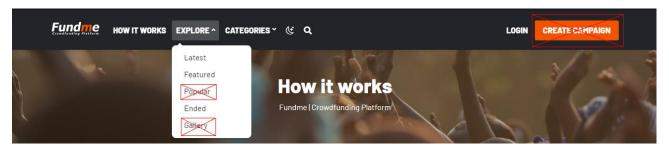
Add slider instead of background banner | Text to display



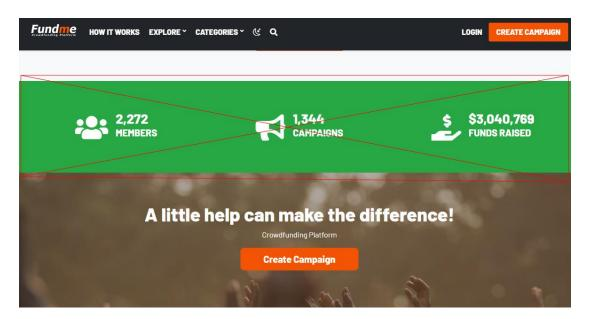
Add new section that display all the categories | categories names | Heading name

Request Removal:

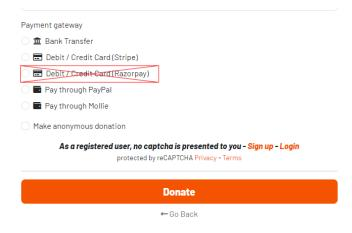
• Remove pages (Popular, Gallery) or Create CAMPAIGN button from Navbar



• Remove a feature or section (e.g., Green banner from homepage from bottom).



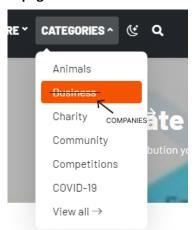
• Remove payment gateway Razorpay



Location: checkout page and from payment setting

Request Modification:

• Update or edit text content on a page.



Location: Categories under Navbar. Change Business into Companies

• Change the layout or design of a section.

Location: Change the layout of support page to this | **Images** | **Texts**

